LD71M













Data sheet - Page 1

Miniature Adjustable Low Glare LED Downlight

The new LD71M is 12mm smaller in diameter than the LD71 it replaces. It is a miniature, adjustable LED downlight, ideal for display, niches or general downlighting effects. It is very discreet with the LED set back by 10mm to reduce glare, with a maximum tilt of 25° and a painted bezel which can be matched to the mounting surface. It utilises the latest LED technology with a typical CRI of 93 in warm white. IP40 as standard, but can be specified IP54 for bathrooms or wet environments.

Key Features

- Very minimal depth and bezel diameter
- Adjustable with a 25° tilt
- High power for its size
- High efficiency optics specially designed for LightGraphix guarantee excellent beam spread and shape
- Recessed LED position for reduced glare
- Optional IP54 version for wet areas, comes with glass and gasket
- Hidden spring clip fixings
- Simple and fast installation
- Available with Switch, 0-10V, DMX, DALI or mains dimmable drivers

Specification

Applications

Materials











Beam Angles	12°, 31°, 48°						
LED type	1 x Cree XPG2						
Colour temperature	2700K** / 3000K			5000K			
Drive Current (mA)	350	500	700	350	500	700	
LED power* (W)	1.2W	1.7W	2.4W	1.2W	1.7W	2.4W	
CRI (typical)	93	93	93	75	75	75	
Forward voltage (V) ₁₀₀	3.0V	3.2V	3.4V	3.0V	3.2V	3.4V	
Delivered lumens** (L ₁₀₀)	107	146	195	130	177	237	
Lumens per circuit watt	89	86	81	108	104	99	

LED lifetime (to 70% 50,000hrs at a max ambient temperature of 35°C lumen maintenance) (if specifying fitting in ambient temperatures of up

to 45°C run at 500mA max, LD71M-500) Anodised & painted aluminium body, bezel

Glass 1.2mm thick borosilicate (IP54 version only) Wiring Comes pre-wired with 2x 200mm single core lead, can be specified with up to 3m of single core

cable at extra cost

IP rating IP40 standard (optional IP54)


*LED wattage includes losses associated with using an 85% efficient driver

^{** 2700}K lumen output is 12% lower than the 3000K figure listed 4000K lumen output is 14% higher than the 3000K figure listed (80 CRI)

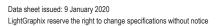














LD71M









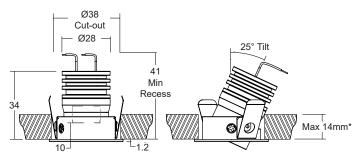


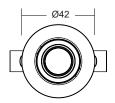


Data sheet - Page 2

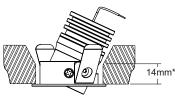
Dimensions and Fixing Options

Miniature Adjustable Low Glare LED Downlight

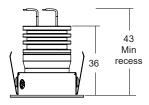




*For mounting surfaces over 14mm, use the detail below to allow for full fitting adjustment



IP54 rated version includes a glass front and a gasket that sits between the heat-sink and the bezel



Photometrics

Photometric files are included in the design pack which can be downloaded from the LD71M product page on the website.

Order Codes and Options

Product code LED Beam angle IP Rating -350 LD71M - 500	Finish			
Product codes with output options 1.2W LED at 350mA 1.7W LED at 500mA 2.4W LED at 700mA	LD71M-350 LD71M-500 LD71M-700			
LED colour options Super Warm White (2200K) Extra Warm White (2700K) Warm White (3000K) White (4000K) - on request Cool White (5000K) Blue Green Red Amber	Suffix /LW22 /LW27 /LW30 /LW40 /LW50 /LB /LG /LR			
*Other LED colour temperatures are available. Please speak to a member of our sales team. Beam / lens angle options 12° narrow spot	/NB			
31° medium 48° wide	/MB /WB			
IP Rating IP40 (dry internal use as standard) IP54 rated for moist environments	/IP40 /IP54			
Bezel finish options Paint finish silver / black / white (RAL 9016) / RAL Chrome finish (minimum order - please contact us)				
Use with 350mA, 500mA & 700mA constant current LED drivers We have a wide range of dimmable LED drivers, 0-10V, DMX, DALI and mains dimmable. Please see the downloads section on our website: To run 1-14 LD71M-350 in series use a TXDEL350D (0-10V dimmable) To run 1-14 LD71M-500 in series use a TXDEL500D (0-10V dimmable) To run 1-13 LD71M-700 in series use a TXDEL700D (0-10V dimmable)				